


Booking the viewing space



Above the door of the viewing space you'll find a small screen that displays the booking information for today.



You can make a reservation using our "Viewing booker" Slack bot. Sending `/viewing book` in any Slack channel will cause this pop-up to appear:







Viewing booker



Hi! Fill in the following information to book the viewing room.


When will your booking start?

 Select a date 

 Time 

Time zone: Amsterdam, Berlin, Bern, Rome, Stockholm, Vienna

Select your booking duration

Select an item 

Write a short description

Write something

Cancel

Book

Enter the required information, hit "Book" and your reservation will appear on the little screen. You can remove your booking with `/viewing unbook` and you can see all other reservations with `/viewing bookings`.

Revision #4

Created 4 October 2024 14:08:10 by Mervin van Brakel

Updated 4 October 2024 14:14:42 by Mervin van Brakel